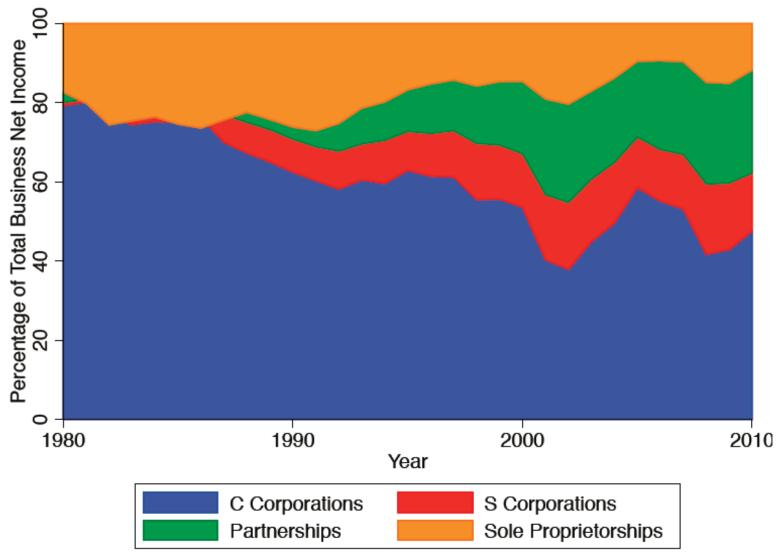
Partnerships & Partners Who and How Much?

Michael Cooper, U.S. Treasury Department John McClelland, U.S. Treasury Department James Pearce, U.S. Treasury Department Richard Prisinzano, U.S. Treasury Department Joseph Sullivan, U.S. Treasury Department Danny Yagan, UC Berkeley and NBER Owen Zidar, Chicago Booth and NBER Eric Zwick, Chicago Booth and NBER

The views expressed here are those of the authors and do not necessarily reflect the views of the Treasury Department.

The Rise of Pass-through Businesses

Percentage of Total Net Business Income by Entity Type, 1980-2010



ROADMAP

Following the Money:

- 1. Link businesses to their owners.
- 2. Determine the tax paid for each business's activity.

To Whose Benefit:

- 1. Pass-through business income is especially concentrated.
- 2. Average federal income tax rate on pass-throughs is 19%.

Partnerships file a business income tax return...

| Form 1065 Department of the Treasury Internal Revenue Service | | For cale | OMB No. 1545-0099 | |
|--|----------------------------|-------------|--|---------------------------------------|
| A Pr | incipal business activity | | Name of partnership | D Employer identification number |
| B Pr | incipal product or service | Print or | Number, street, and room or suite no. If a P.O. box, see the instructions. | E Date business started |
| СB | usiness code number | type. | City or town, state, and ZIP code | F Total assets (see the instructions) |
| G | Check applicable | | (1) Initial return (2) Final return (3) Name change (4) Address change (6) Technical termination - also check (1) or (2) | (5) Amended return |
| н | Check accounting | method: | (1) □ Cash (2) □ Accrual (3) □ Other (specify) ► | |
| 1 | Number of Schedu | ules K-1. / | Attach one for each person who was a partner at any time during the tax year ► | |
| J | Check if Schedule | s C and N | I-3 are attached | 🗆 |

Caution. Include only trade or business income and expenses on lines 1a through 22 below. See the instructions for more information.

| | 1a | Merchant card and third-party payments (including amounts reported on Form(s) 1099-K). For 2011, enter -0- | 1a | | | | | | |
|-------------|----|--|----|--|--|--|--|----|--|
| | b | b Gross receipts or sales not reported on line 1a (see instructions) 1b | | | | | | | |
| | с | Total. Add lines 1a and 1b | | | | | | | |
| | d | Returns and allowances plus any other adjustments to line 1a | | | | | | | |
| e | | (see instructions) | 1d | | | | | | |
| ncome | е | Subtract line 1d from line 1c | 1e | | | | | | |
| ĕ | 2 | Cost of goods sold (attach Form 1125-A) | 2 | | | | | | |
| - | 3 | Gross profit. Subtract line 2 from line 1e | | | | | | 3 | |
| | 4 | Ordinary income (loss) from other partnerships, estates, and trusts (attach statement) . | | | | | | 4 | |
| | 5 | Net farm profit (loss) (attach Schedule F (Form 1040)) | | | | | | 5 | |
| | 6 | Net gain (loss) from Form 4797, Part II, line 17 (attach Form 4797 |). | | | | | 6 | |
| | 7 | Other income (loss) (attach statement) | | | | | | 7 | |
| | 8 | Total income (loss). Combine lines 3 through 7 | | | | | | 8 | |
| (su | 9 | Salaries and wages (other than to partners) (less employment cre | | | | | | 9 | |
| imitations) | 10 | Guaranteed payments to partners | | | | | | 10 | |
| Ē | 11 | Repairs and maintenance | | | | | | 11 | |

...which lists allocations only by partner type...

| Form 1065 (2011) Page 5 | | | | | | | |
|-------------------------|------------------------------|---------------------|-----------------------------|-------------------------------|------------------|----------------------------|-----------------------|
| Analy | sis of Net Incon | ne (Loss) | | | | | |
| 1 | | Combine Schedule | | | - | | |
| | Schedule K, lines | 12 through 13d, and | d16I | | | • • 1 | |
| 2 | Analysis by partner type: | (i) Corporate | (ii) Individual (active) | (iii) Individual (passive) | (iv) Partnership | (v) Exempt organization | (vi) Nominee/Other |
| а | General partners | | | | | | |
| b | Limited partners | | | | | | |

...but are reflected in K-1s (issued *per partner*)

| | | Г | Final K-1 | Amended | × 4 | OMB No. 1545-0099 | | | |
|---|---------------------------------|--|---------------------|--------------------|-----|---|--|--|--|
| Schedule K-1 | | | Partne | er's Share of | Cur | | | | |
| (Form 1065) 2011 | | Part III Partner's Share of Current Year Income, Deductions, Credits, and Other Items | | | | | | | |
| Department of the Treasury Internal Revenue Service | For calendar year 2011, or tax | 1 | Ordinary business | | 15 | Credits | | | |
| | year beginning, 2011 | | | | | | | | |
| | ending, 20 | 2 | Net rental real est | tate income (loss) | | | | | |
| Partner's Share of | Income, Deductions, | 3 | | | | | | | |
| Credits, etc. See back of form and separate instructions. | | | Other net rental in | ncome (loss) | 16 | Foreign transactions | | | |
| Part I Information | n About the Partnership | 4 | Guaranteed payn | nents | | | | | |
| A Partnership's employer id | dentification number | | | | | | | | |
| D. Deterministration | character and 700 and a | 5 | Interest income | | | | | | |
| B Partnership's name, addr | ress, city, state, and ZIP code | 6a | Ordinary dividend | den . | | | | | |
| | | oa | Cruinary divident | 19 | | | | | |
| | | 6b | Qualified divident | ds | | | | | |
| | | 7 | Royalties | | | | | | |
| C IRS Center where partner | rship filed return | | | | | | | | |
| | | 8 | Net short-term ca | apital gain (loss) | | | | | |
| D Check if this is a pub | licly traded partnership (PTP) | Ī | | | | | | | |
| | | 9a | Net long-term ca | pital gain (loss) | 17 | Alternative minimum tax (AMT) items | | | |
| Part II Information | n About the Partner | Ī | | | | | | | |
| E Partner's identifying num | ber | 9b | Collectibles (28% | i) gain (loss) | | | | | |
| F Partner's name, address, | city, state, and ZIP code | 9c | Unrecaptured se | ction 1250 gain | | | | | |
| | | | | | | | | | |
| | | 10 | Net section 1231 | gain (loss) | 18 | Tax-exempt income and nondeductible expenses | | | |
| | | 11 | Other income (los | ss) | 1 | | | | |
| | | | | | | | | | |

Linking Partnerships to Partners

 Data Challenge: Owners can be one of many entity types, and different kinds of returns are processed by different systems.

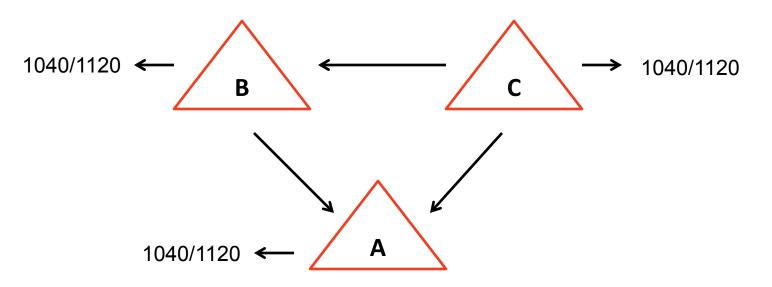
- Our Procedure: link K-1's to partnership returns by merging on the Document Locator Number (DLN).
 - > We link 25.5 million K-1s to the 3.6 million partnerships
 - Match 97.7% of partnerships to a K-1
 - Match 98% of aggregate ordinary business income

CLASSIFYING PARTNERS

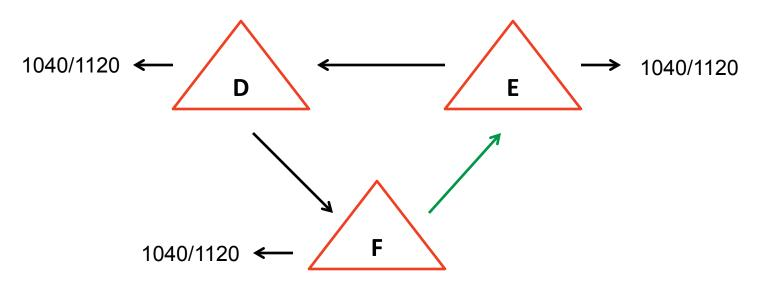
| Partner Type | Form Filed |
|---------------------------|--|
| Individual | 1040 |
| C- and other corporations | 1120, 1120 $j \forall j \in \{F,PC,L,RIC,REIT,H,C,POL,ND,SF,FSC\}$ |
| S-corporations | 1120S |
| Tax-exempt | 990, 990 $j \forall j \in \{T,R,PF,ZR,C\}$ |
| Estate/trust | 1041 |
| Foreign person/entity | 1042, 1042S, 8805, 8288A |
| Partnerships | 1065, 1065B, 1066 |
| Unidentified EIN | Taxpayer identifier classifiable as EIN, but tax form unknown |
| Unidentified TIN type | Taxpayer identifier not classifiable |

- Partnerships can be owned by other partnerships
- Not problematic for sector-wide analyses
- Problematic for industry breakdowns and possibly audits

- Partnerships can be owned by other partnerships
- Not problematic for sector-wide analyses
- Problematic for industry breakdowns and possibly audits



- Partnerships can be owned by other partnerships
- Not problematic for sector-wide analyses
- Problematic for industry breakdowns and possibly audits



- Partnerships can be owned by other partnerships
- Not problematic for sector-wide analyses
- Problematic for industry breakdowns and possibly audits
- Use recursive algorithm to trace income through tiers until only 'nontransparent' partnerships remain

Linking Other Business Types to Their Owners

• S-Corporations:

- > Owners must not be other business entities
- Each owner receives pro-rata share of income
- Link 1120-S K-1s to Shareholder's Form 1040
 - We match 7.2 million K-1s from the 4.5 million S-corporations to 4.8 million individuals

• Sole Proprietorships:

Income reported directly on Form 1040

• C-Corporations:

- > Owners are not identifiable
- Use dividend income from Form 1040 link K-1's to partnership returns by merging on the Document Locator Number (DLN).

TAX RATES ON INCOME DISTRIBUTED TO PARTNERS Calculated Rates

$$T_{ik} = \begin{cases} T_{ik}^{\text{OTA}} = \frac{TAX_{ik}}{Y_{ik}} & \text{if } k \text{ files } form \in \{1040, 1120, 1120\} \\ T_{ik}^{\text{Assigned}} & \text{otherwise} \end{cases}$$

where

- T_{ik} = tax rate on income type i to partner k from all partnerships p
- i ≡ income type in {capital gains, dividends, ordinary business income, interest}
- Y_{ik} ≡ sum of payment of income type i to partner k from all partnerships
- $TAX_{ik} \equiv$ change in tax liability from the OTA tax calculator

TAX RATES ON INCOME DISTRIBUTED TO PARTNERS Assigned Rates

$$T_{ik}^{\text{Assigned}} = \begin{cases} T_{i,1040}^{\text{OTA}} & \text{if } form \in \{1120\text{-}\text{RIC}, 1120\text{-}\text{REIT}, 1066, 1041\} \\ T_{i,1120}^{\text{OTA}} & \text{if } form \in \{1120j\} \forall j \in \{\text{F}, \text{PC}, \text{L}, \text{H}, \text{C}, \text{POL}, \text{ND}, \text{SF}, \text{FSC}\} \\ .025 & \text{if } form \in \{8805, 1042\text{S}, 8288\text{A}, 1042\} \\ 0 & \text{if } form \in \{990, 990j\} \forall j \in \{\text{T}, \text{R}, \text{PF}, \text{ZR}, \text{C}\} \\ \frac{.025 + T_{i,1120}^{\text{OTA}}}{2} & \text{if } k \text{ has unidentified EIN or tin type} \end{cases}$$

where

- form is the tax form partner k files
- T^{OTA}_{i,1040} is the tax rate for individuals from the OTA tax calculator for income type i
- ▶ $T_{i,1120}^{\text{OTA}}$ is the tax rate for C-corporations

Aggregating Tax Rates

Partnership Rates

$$T_p = \left(\frac{\sum_{i \in \mathcal{I}} \sum_{k \in \mathcal{K}} T_{ik} Y_{ikp}}{Y_p}\right)$$

where

- the numerator is the sum of tax liabilities over income types i and partners k associated with payments from partnership p
- the denominator is the total payments from partnership p

Partnership Sector Rate

$$T = \left(\frac{\sum_{i \in \mathcal{I}} \sum_{k \in \mathcal{K}} \sum_{p \in \mathcal{P}} T_{ik} Y_{ikp}}{Y}\right)$$

where

- the numerator is the sum of tax liabilities from payments from partnerships
- the denominator is the total payments from all partnerships

TAX RATES ON OTHER BUSINESS TYPES

1. S-Corporations

- $TAX_S \equiv$ Actual tax minus hypothetical tax with zero 1120S income
- ► Tax rate is TAX_S divided by actual 1120S income

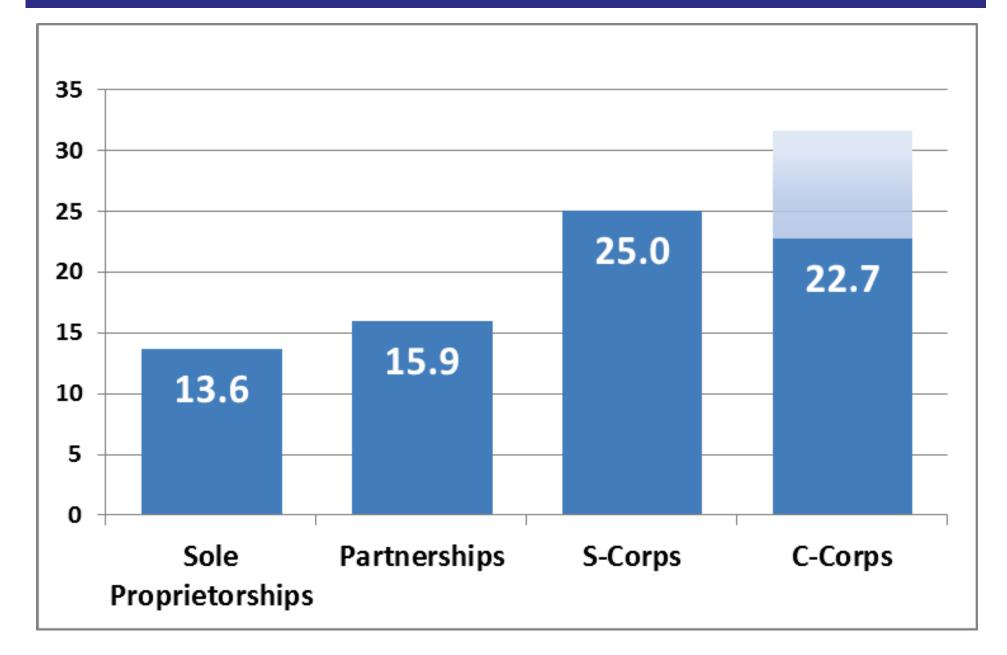
2. Sole Proprietorships

Same method as S-Corporations

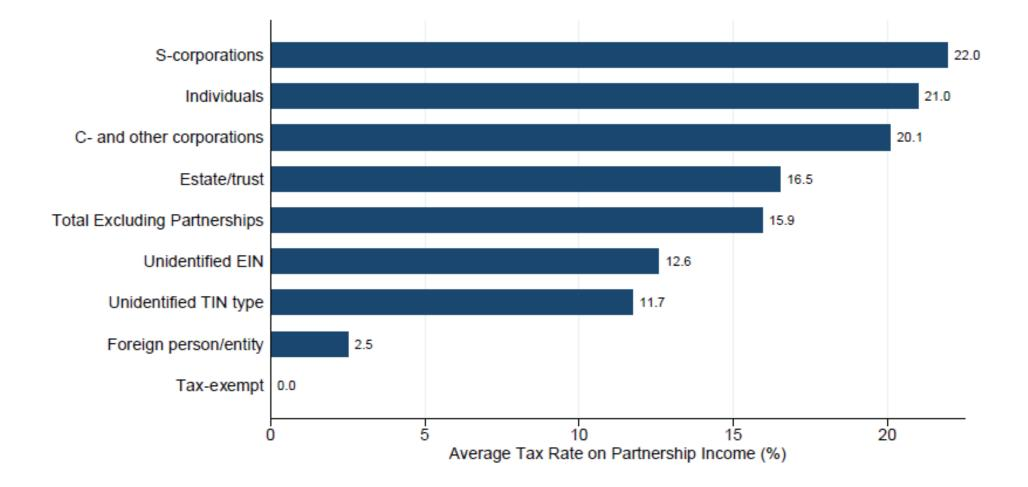
3. C-Corporations

- $TAX_{C1} \equiv$ Actual taxes paid
- First layer is TAX_{C1} divided by taxable income
- $TAX_{C2} \equiv$ Estimate from Poterba (2004) for dividend+cap gains tax times income net of first layer of tax
- Final rate combines first and second layer of tax

Average Tax Rate by Entity Type



Average Tax Rates on Partnership Income



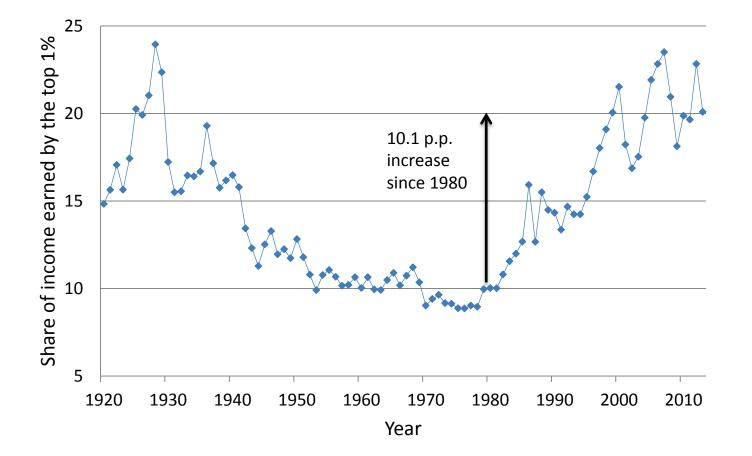
Following the Money:

- 1. Link businesses to their owners.
- 2. Determine the tax paid for each business's activity.

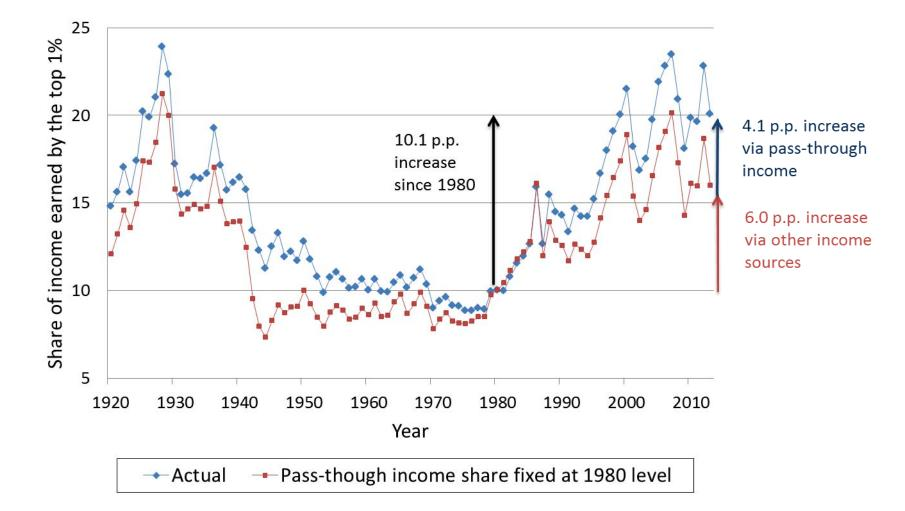
To Whose Benefit:

- 1. Who receives pass-through business income?
- 2. Average federal income tax rate on pass-throughs is 19%.
- 3. 30% of income earned by partnerships cannot be unambiguously traced to an identifiable, ultimate owner.

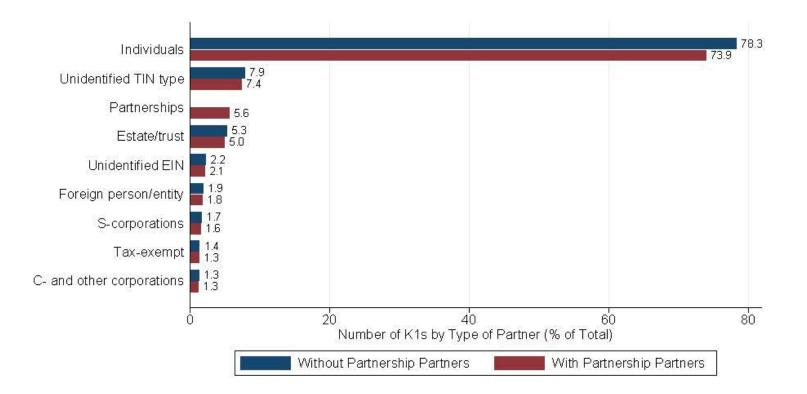
The Top 1% Income Share



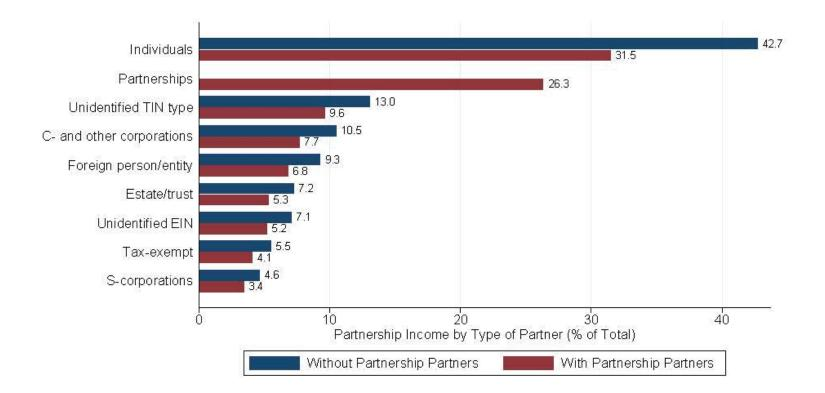
Pass-through Income and the 1% Income Share



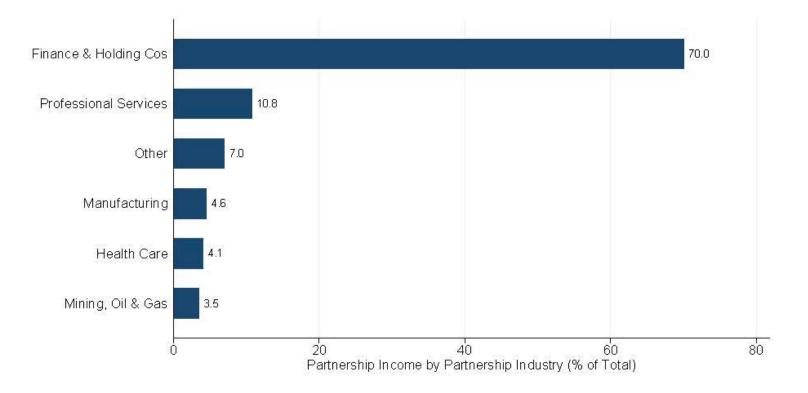
NUMBER OF K1S BY TYPE OF PARTNER



INCOME SHARES BY TYPE OF PARTNER

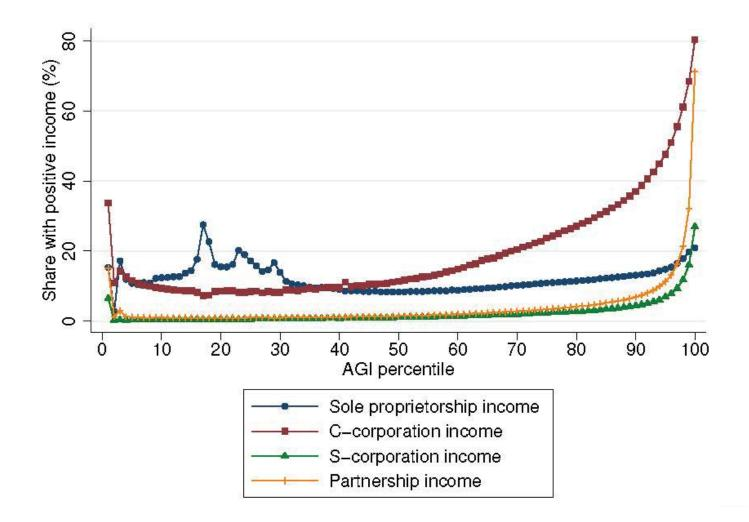


PARTNERSHIP INCOME SHARES BY INDUSTRY

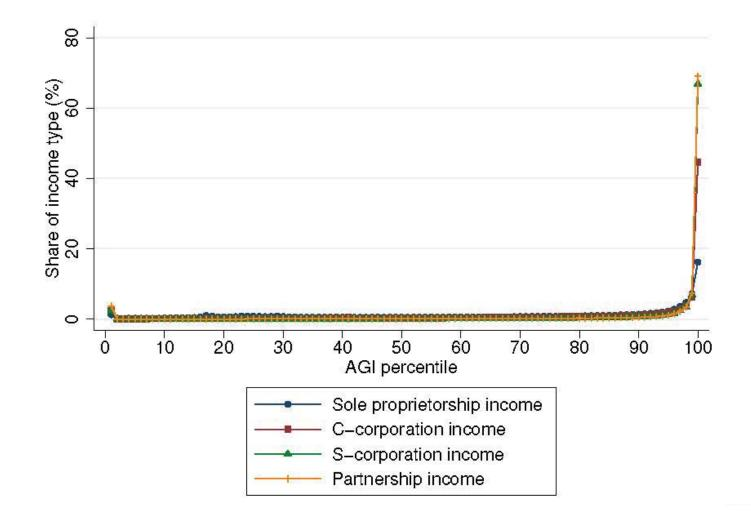


Note: "Finance & Holding Cos" includes real estate and rental partnerships (\approx 3.1% of total)

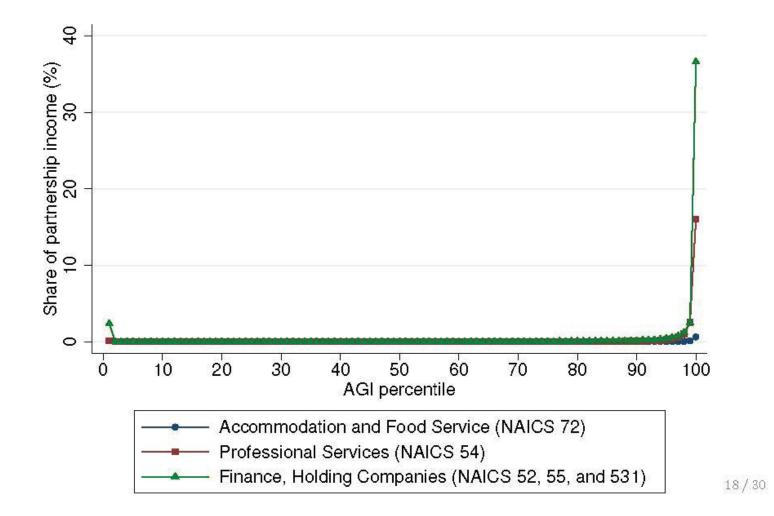
BUSINESS PARTICIPATION RATES BY AGI PCTILE



BUSINESS INCOME SHARES BY AGI PCTILE

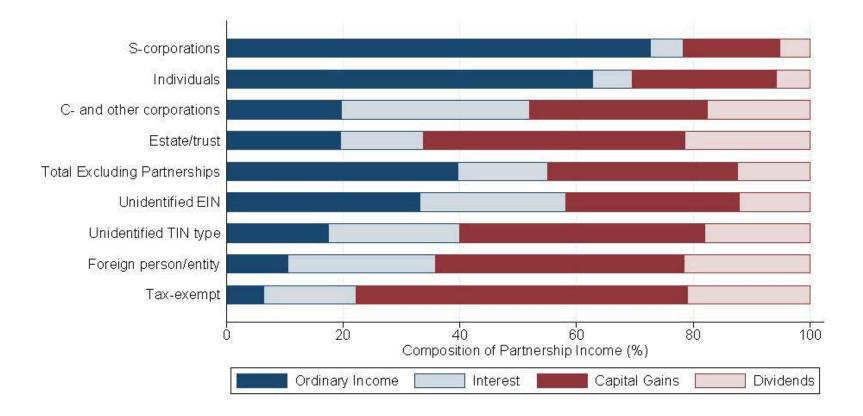


PARTNERSHIP INCOME SHARES BY AGI PCTILE Three Sample Industries

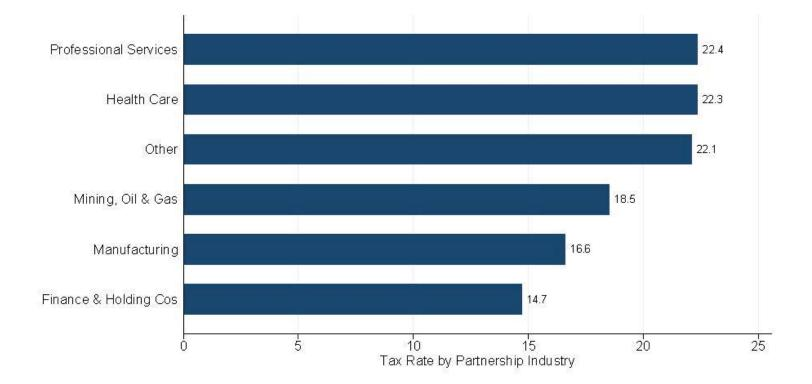


PARTNERSHIP INCOME TYPE DISTRIBUTION

By Type of Partner

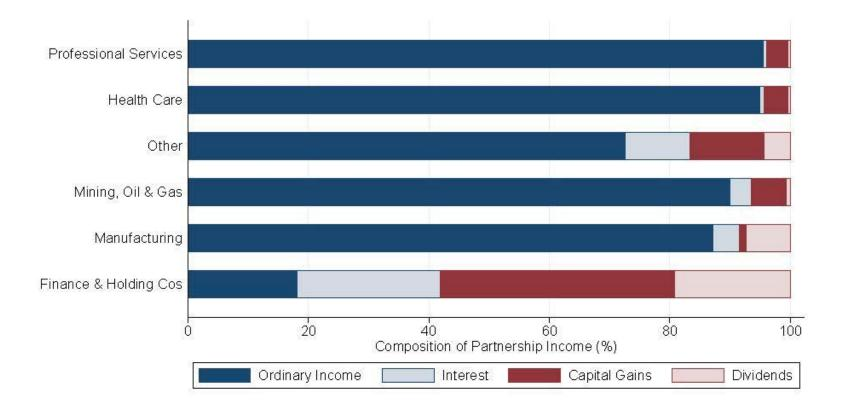


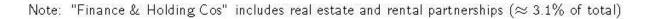
TAX RATES ON PARTNERSHIP INCOME By Industry



Note: "Finance & Holding Cos" includes real estate and rental partnerships (\approx 3.1% of total)

PARTNERSHIP INCOME TYPE DISTRIBUTION By Industry





Partnership Ownership is Opaque

In many cases, we can not directly link the business activity of partnership to the ultimate owner.

- 20% of income earned by unclassifiable partners
 - > We can not match 2.4 million K-1s to a tax return for the partner
 - Use income type allocations to "guess" applicable rate
- Not all partnership income can be uniquely linked to an originating partnership
 - > 22,417 partnerships lack definitive linkages between firm and all owners
 - > They account for approximately \$100 billion in income
 - > The average tax rate on this income is 8.8%.

Conclusion

- 1. The Rise of Pass-throughs: U.S. business activity is migrating from corporations to pass-throughs.
- 2. Who Owns Partnerships?
 - About half of partnership income taxed on individual returns.
 - \blacktriangleright At least 15% to foreign or tax exempt entities with little tax.
 - \succ At least 10% to C-corporations.
 - Remaining ownership is opaque.
- 3. How Much Tax Do They Pay?
 - In 2011 the average tax rate on pass-through income was 19%.
- 4. Implication: The rise of pass-throughs has lowered the average tax rate on business income and as a result tax receipts are lower than they would otherwise be.

